ELECTIONS

Welcome to the Local Elections Candidate Survey 2014

Election History

- Q1. Could you tell us whether you were elected or not at the 2014 election?
 - ElectedNot elected
- Q2. Did you ever stand for election to a principal authority, eg. London or Metropolitan Borough, District or County Council, before 2014?
 - O Yes O No
- Q3. You indicated above that you have stood for election previously. Can you tell us which years you stood as a candidate and whether you won the council seat?

Using the drop-down boxes, please indicate whether you won or lost in the years that you stood.

2013

2012	▼
2011	Y
2010	▼
2009	▼
2008	▼
2007	▼
2006	▼
2005	▼
2004	▼
2003	v
2002	▼
2001	▼
2000	▼
1999	V
1998	▼
1997	▼
1996	▼
1995	▼
1994	

1993	▼
1992	▼
1991	▼
1990	▼

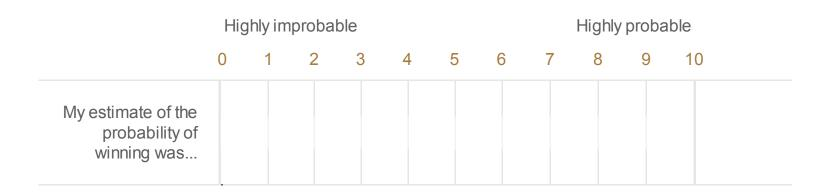
Q4. Below is a list of activities that local election candidates sometimes engage in. Please indicate whether you have done any of these activities and whether you did them before standing for local election.

(Please tick all that apply)

	Yes	Before standing
Stood as a Parliamentary candidate		
Held a local party office		
Held office in professional association and/or charitable organisation		
Held office in a trades union		
Served on a public body		
Had a position of responsibility in a local pressure group and/or local community group		

Q5. When you stood for the 2014 election what was your estimation of the probability of winning this seat on a scale

of 0 - 10?



- Q6. Do you currently live in the division/ward for which you stood at the recent election?
 - O Yes O No
- Q7. Have you ever lived in the division/ward for which you recently stood?
 - O Yes O No
- Q8. For how long have you been a member of the party that you stood for at the 2014 election?
 - Not a member
 - Less than 1 year
 - More than 1 year

More than 5 years

Stood as an Independent

Q9. Before the 2014 election, were there more people seeking selection for your party in this division/ward than available seats?

○ Yes ○ No ○ Not applicable

Q10. Did you apply for more than one seat in 2014?

O Yes O No

Q11. In your opinion why were you selected to contest this particular seat? (Click as many as apply to you.)

Incumbent

The only volunteer

Prepared to stand as paper candidate

Previously a councillor

Local resident

☐ Good reputation

Likely to win this seat

The Campaign

Q12....now some questions about the recent electoral campaign

Q13. Some candidates have campaign leaflets to be delivered to residents. In this recent campaign did you have such a leaflet for distribution?

Yes	No

Q14. How much personal input did you have into the content of your election leaflet? Please drag the slider below to show your estimate, where 0 indicates that the leaflet was prepared entirely for you and 100 suggest that you had full control of the leaflet's content.

	No	perso	nal inp	ut	Sh	ared in	nput		Entire	ly my c ir	own iput
	0	10	20	30	40	50	60	70	80	90	100
l estimate my personal input as											

Q15. When you prepared the campaign leaflet how important was it to include the following information for voters?

	Very important	Quite important	Not very important	Not at all important
Your personal background	0	0	0	0
Your previous political experience	0		0	\circ
Your record of local community involvement	0		0	\circ
Your competency for public office			0	0
Comment on the record of other parties/Councillors			0	0
Your party's local priorities	0		0	\circ
Your party's national priorities	0	0	0	\circ

Q16. When you prepared the campaign leaflet how important was it to include the following information for voters?

	Very important	Quite important	Not very important	Not at all important
Your personal background	0	\circ		0
Your previous political experience				0

Your record of local community involvement	0	0	C
Your competency for public office	0	0	C
Comment on the record of other parties/Councillors		0	C

Q17. Did you deliver your own campaign leaflets in your division/ward?

O Yes O No

Q18. Approximately how many hours a week in total did you spend delivering campaign leaflets?



Q19. Did you have any help in delivering these leaflets?

O Yes O No


Q20. Approximately how many hours a week was the average time spent by others delivering your campaign leaflets?



Q21. Was your leaflet delivered to all of the addresses in your division/ward?

O Yes O No

Q22. Given that you did not leaflet all addresses, approximately what percentage of addresses was leafleted?



Q23. Did you 'knock up', 'fetch out' or telephone voters on polling day using lists of 'promises' based on canvass returns?

O Yes O No

Q24. During the campaign period did you help in another division/ward?

O Yes O No

Q25. Approximately what percentage of your time did you spend on each of the following campaign activities?

NOTE: The numbers must sum to 100

NOTE: If you did not campaign, simply make the 'Other' category 100.

	F	Percen	tage o	f camp	aignir	ng. Clic 100	k & dr	ag. Ba	rs mus	st sum	to
	0	10	20	30	40	50	60	70	80	90	100
Distributing Leaflets	8										0
Door canvassing	1										0
Telephone canvassing	1										0
Internet campaigning	1										0
Organising Posta Votes											0
	_										

Other						0	
Total:	•					0	

Q26. You allocated some hours to 'Other'. Can you please give greater detail about these activities. If you did not campaign, please type 'No Campaign'.

Q27. Which was the <u>primary</u> issue that you campaigned on in the weeks prior to May 22nd?

- Delivering better health provision
- Attracting jobs
- Delivering more homes
- Protecting the public
- Improving the council's environment, e.g. keeping the streets clean
- Creating more school places
- Lowering council tax
- Improving local transport
- Delivering better social services
- Other please indicate

Q28. When you spoke to voters on the doorstep, which of the following issues do you feel were important or unimportant to them?

Please drag and drop these issues into the relevant box. Feel free to drop in as many or as few as you like.

IMPORTANT ITEMS Unemployment Immigration/Race Relations Crime/Law & Order The Environment The EU Education/Schools **NOT IMPORTANT** The NHS Council Tax Housing Pensions & Benefits Local Issues The Economy

Q29. Overall, did you enjoy campaigning?

O Yes O No

Online Campaigning

Q30. During the recent election, did you do any of your campaigning online? (e.g. website, blog, facebook, twitter etc)
○ Yes ○ No
Q31. Which of the following did you use in your campaign? Tick any that apply.
■ Email contact list ■ Facebook ■ Twitter ■ Personal Blog/Website ■ Other
Q32. You indicated above that you used Facebook as part of your campaign. Do you feel this made a difference to the number of votes cast for you?
○ Yes ○ No ○ Don't Know
Q33. You indicated above that you used Twitter as part of your campaign. Do you feel this made a difference to the number of votes cast for you?
○ Yes ○ No ○ Don't Know
Q34. How often did you tweet during the election campaign?
 More than once a day

- Once a day
- Once every couple of days
- Once a week
- Once a fortnight
- Less than once a month
- Hardly ever

Q35. You indicated above, that you used a personal **Blog/Website** as part of your campaign. Do you feel this made a difference to the number of votes cast for you?

○ Yes ○ No ○ Don't Know

Q36. How often did you blog during the election campaign?

- More than once a day
- Once a day
- Once every couple of days
- Once a week
- Once a fortnight
- Less than once a month
- Hardly ever

	237. You indicated above, that you used an Email Contact List as part of your campaign. Do you feel this made a difference to the number of votes cast for you?
	○ Yes ○ No ○ Don't Know
(Q38. You ticked 'Other' for online campaigning. What was that?
	239. You indicated above, that you used a different method of online campaign to those listed. Do you feel this made a difference to the number of votes cast for you?
	○ Yes ○ No ○ Don't Know
2013	Electoral Commission Questions
(240on electoral fraud
(Q41. In general, when it comes to being safe from fraud and abuse, how safe or unsafe would you say that voting is?
	Very safe
	Fairly safe

7/31/2014

- Neither safe nor unsafe
- Fairly unsafe
- Very unsafe

Q42. How much, if at all, do you think that electoral fraud took place at the May 22nd <u>European</u> elections? Would you say it happened...

- A lot
- A little
- Hardly at all
- Not at all
- Opn't Know

Q43. And how much, if at all, do you think that electoral fraud took place at the May 22 <u>local</u> elections? Would you say it happened...

- A lot
- A little
- Hardly at all
- Not at all
- Don't know

Q44. Did you witness any incidents that you believe constituted electoral fraud at these elections, and if so did you formally report this to anyone?

Tick all that apply.

- I did not witness any fraud
- I witnessed fraud but did not report it formally
- I witnessed fraud and reported it to the returning officer/election staff
- I witnessed fraud and reported it to the police

Q45. As a local election candidate how satisfied or dissatisfied were you with how the verification and count process was conducted?

- Very satisfied
- Fairly satisfied
- Neither satisfied nor dissatisfied
- Fairly dissatisfied
- Very Dissatisfied

Q46. Would you support, or oppose, or neither support nor oppose, people having to show photographic proof of identity at polling stations?

- Support
- Oppose

Training Cappertries opposit	\bigcirc	Neither	support	nor	oppose
------------------------------	------------	---------	---------	-----	--------

Neither support nor oppose

Q47. You indicated that you are opposed to people being required to show photographs stations. We are interested in your reasons for taking this view. Please use the box be	. , , , ,
Totallorio. We are interested in your reasons for taking the view. I leade dee the box to	
Q48. Would you support, or oppose, or neither support nor oppose, people having to than photographic proof) at polling stations?	show proof of identity (other
Support	
Oppose	

Q49. You indicated that you are opposed to people being required to show proof of identity, other than photographic proof, at polling stations. We are interested in your reasons for taking this view. Please use the box below to state your reasons.

Standing, Retiring & Modernization

Q50. ...do you agree or disagree with the following statements?

Q51. Almost all adults are eligible to become local councillors, yet relatively few come forward to be candidates. Do you agree or disagree with these possible reasons why people do not come forward?

	Strongly agree	Agree	Neutral	Disagree	Strongly Disagree
Being a councillor is too time consuming	0	\circ			0
Political parties dominate local government and this discourages people who don't want a party allegiance		0	0	0	0
Political parties should recruit some local candidates who are not party members	0	0	0	0	0
Intrusive media coverage of personal life may discourage some people from standing	0	\circ	0	0	0
Councillors don't have the power to make a difference		\circ			\circ
Councillors are insufficiently paid	0				\circ

Q52. One of the aims of recent modernisation initiatives in local government is to attract a greater cross-section of people to serve as councillors. Do you agree or disagree with the following statements?

	Strongly agree	Agree	Neutral	Disagree	Strongly Disagree
There should be more women as councillors	0	0	0	0	0
There should be more younger (18-35 years) people as councillors		\circ			0
There should be more Black, Asian and minority ethnic people as councillors	0	\circ		0	0
Greater social diversity amongst councillors would improve the public image of local government	0	\circ	0	0	0
An independent body should be encouraged to run a formal training programme for all prospective candidates		0		0	
Political parties should take full responsibility for recruiting new candidates		0		0	0

Q53. In your opinion which of these reasons account for councillors standing down after just one four-year term? (please click any that apply)

- Being a councillor is too time consuming
- Councillors are insufficiently paid
- Party political domination


They have achieved what they set out to do

- Councillors don't have the power to make a difference
- Intrusive media coverage
- Councillors receive insufficient support from the council
- Can't balance family commitments with council duties
- Find it difficult to get time off work for council meetings

Councillor Experience

Q54. ...your time as a Councillor

Q55. You answered earlier in this survey that you had previously been elected. During your time as a Councillor, approximately how many hours a week did you spend on council duties?



Q56.

When you were a councillor did you have an additional responsibility? e.g. leader of the council, portfolio holder etc..

If so can you please select it from the drop-down list below.

NOTE: If you have had more than one role, please select the most senior position you held on your Council or Unitary Authority

- 1		
	•	•
	•	•

Q57. Approximately how frequently were you involved in the following activities relating to your position as a Councillor?

	More than once a week	More than once a month	About once a month	Less than once a month	Never
Hold ward surgeries	0	0		0	0
Circulate newsletter/e- newsletter	0		0	0	\circ
Receive letters from residents	0	0	0		0
Receive telephone call from residents	0	0	0		0
Receive emails from residents	0	0	0		0
Contact an MP on behalf of a resident	0	0	0		0
Attend community					\circ

			-,		
events					
Attend party meeting	0		\circ	\circ	\circ
Contact local media to publicise division/ward news		0	0		0
Approached by local reporters to give interviews		0	0		0

First Experiences

Q58. ...your experience of standing for the first time

Q59. How positive or negative were the following people in encouraging you to become a candidate the <u>FIRST TIME</u> you stood for election?

Very positive	Positive	Neutral	Negative	Very negative
0	0	0	0	0
0		\bigcirc	\bigcirc	
0		0	0	0
0		\circ	\bigcirc	\bigcirc
	0			

 \supset

Q60.

Thinking about your experience of standing for the first time, was the initial decision to put yourself forward for selection....

- Entirely your own decision
- Consequence of being approached or encouraged by others

Q61. You indicated that it was entirely your own decision, why was this?

(please select the one that most applies)

- You saw it as an important step in beginning a career in politics
- You felt strongly that you could make a difference
- You did it for general volunteering reasons
- You knew someone else who was serving on the council

Q62. You indicated that you stood as a consequence of being approached. By whom were you approached?

(please select the one that most applies)

- A serving councillor
- A member of the local political party

Someone else

2014 Questions

Q63. ...the final set of questions are about democratic initiatives & policy positions

Q64.

There are various initiatives that seek to encourage more of the public to become actively engaged in influencing local policy.

Some, like directly elected mayors and Police and Crime Commissioners (PCCs), are already in place, while others are being discussed.

What are your views about the following initiatives?

	Strongly Support Initiative	Support Initiative	Neutral	Against Initiative	Strongly Against Initiative
E-Petitions (i.e. internet petitions)	0	0	\circ	0	0
'Recall' elections where councillors can be removed from office if a quarter of the local electorate petition for that to happen			0	0	
More local referendums		\circ	\circ	\circ	

Qualtrics Survey Software

Elected Police & Crime Commissioners (PCCs)

Elected Mayors

 \bigcirc

 \bigcirc

Q65. One way people talk about politics in the UK is in terms of left, right and centre.

Where would you place yourself on that spectrum?

Please drag the slider to appropriate point on the scale

F	ar Left		Left	Left Cen		Centre		ght of entre	Rig	ht	Far Right	
	0	1	2	3	4	5	6	7	8	9	10	
Please drag the slider												

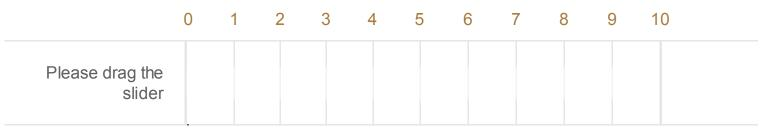
Q66.

Some people believe that public service delivery should be standardised, to avoid the so-called 'post code lottery' of locally provided services. Others believe that the level of service is best decided locally and that diversity in service delivery is a sign of strong local government. What is your view?

Services should be the same everywhere

A balance

Services should be decentralised as much as possible



Q67.
Regarding the economy and migration from other countries

On a scale of 0 to 10, where 0 is extremely bad and 10 is extremely good, would you say it is generally bad or good for Britain's economy that migrants come to Britain from other countries?

Extren Ec	nely B conon					Neithe	er				nely Good conomy	d for
	0	1	2	3	4	5	6	7	8	9	10	
Please drag the slider												

Q68. Regarding the economy and the environment

How would you prioritise the balance between encouraging economic growth and protection of the environment?

Environment a

Please drag the slider

Q69. Regarding the UK's membership of the European Union (EU)

Please indicate whether you feel the UK should integrate further or actively withdraw from the EU.

Furthe	Further Integration					No Change in our membership					Complete Withdrawal		
	0	1	2	3	4	5	6	7	8	9	10		
Please drag the slider													

Q70. Regarding taxation and public services

What are your feelings regarding the current balance of public spending in the UK?

Less spending on public services

No change

More spending on public sevices

	0	1	2	3	4	5	6	7	8	9	10
Please drag the slider											

Q71. Regarding land development and planning regulation in the UK

How would you prioritise the balance between building & housing development and planning regulation?

Regulat	Equ	Equal priorities				Development a priority					
	0	1	2	3	4	5	6	7	8	9	10
Please drag the slider											

Demographics

Q72. ...finally a few details about you

Q73.	Are	VOU

MaleFemale

Q74. What was your age last birthday?



Q75. Ethnic origin (Choose One)

White British (incl

- English, Scots, Welsh Indian& N. Irish)
- Irish Republic
- Pakistani
- Other whiteBangladeshi
- Asian British
- Other Asian

- White & Black Caribbean
- White & Black African Other Black
- White & Asian
- Chinese

Caribbean

- Black British
- Other

Q76. Educational qualifications: (Please click the highest that you have obtained)

- No qualifications
- GCSEs or equivalent
- "A" levels or equivalent

Higher degree

Q77. Which of these best describes your current occupation

- In full-time paid employment
- In part-time paid employment
- Self-employed
- Permanently sick or disabled
- In voluntary occupation
- Registered unemployed
- Full-time student
- Retired
- Looking after home/family
- Other (please specify)

Q78. If currently employed, what is your occupation, or if unemployed/retired what was your previous occupation? Please insert your occupation in the space below.

7/31/2014 Qualtrics Survey Software

				4.0				
	/ Q	HOW	MOUID	you describe	Valir curran	$f \cap r \cap r \cap v \cap r \cap v$	COCCUDATIONA	l etatile
U.	10.	I IOVV	WOUld	you describe	your current	t of previous	occupationa	เ อเฉเนอ

- Professional occupation
- Managerial and/or Technical occupation
- Skilled occupation, non-manual
- Skilled occupation, manual
- Partly skilled occupation
- Unskilled occupation

Follow-Up Details

Q80. Thank you for completing this questionnaire.

All replies will remain confidential.

If you would be willing to take part in a follow-up interview please write in a telephone contact number and/or an email address.

Telephone contact	
Email address	
If you wish, please use this box to comment about any matters raised in this survey	

Q81. To finish the survey please click next.

WITH PLYMOUTH UNIVERSITY